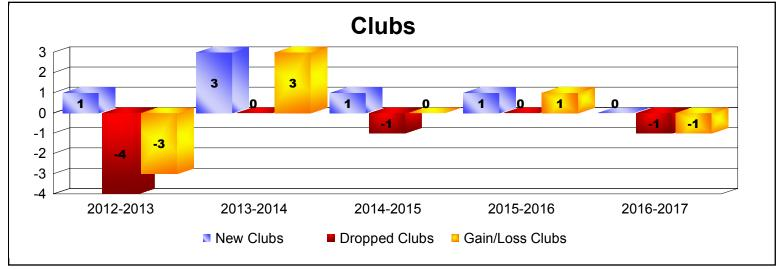
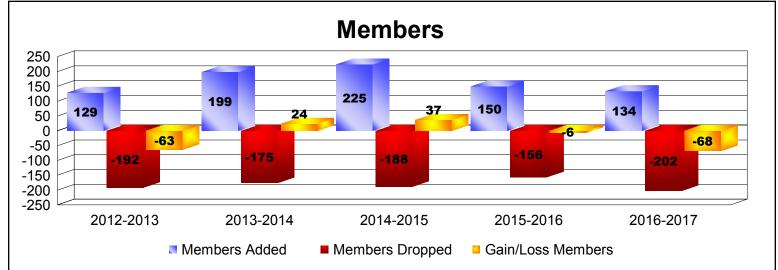
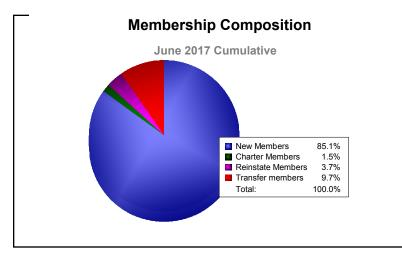
District 34 C

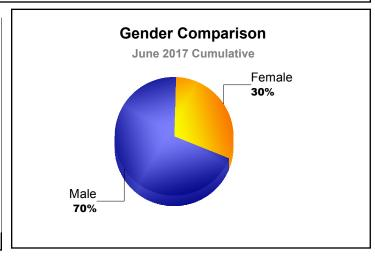
As of June 2017 Cumulative

Year	New Clubs	Dropped Clubs	Gain/ Loss Clubs	New Members	Charter Members	Reinstate Members	Transfer Members	Total Member Added	Total Members Dropped	Gain/ Loss Members
2012-2013	1	-4	-3	99	27	2	1	129	-192	-63
2013-2014	3	0	3	122	67	6	4	199	-175	24
2014-2015	1	-1	0	169	40	3	13	225	-188	37
2015-2016	1	0	1	100	40	3	7	150	-156	-6
2016-2017	0	-1	-1	114	2	5	13	134	-202	-68
Average	1	-1	0	121	35	4	8	167	-183	-15









MBR0065 Page 1 of 1 7/21/2017 12:51:09PM